Specifications PRIMO72ST

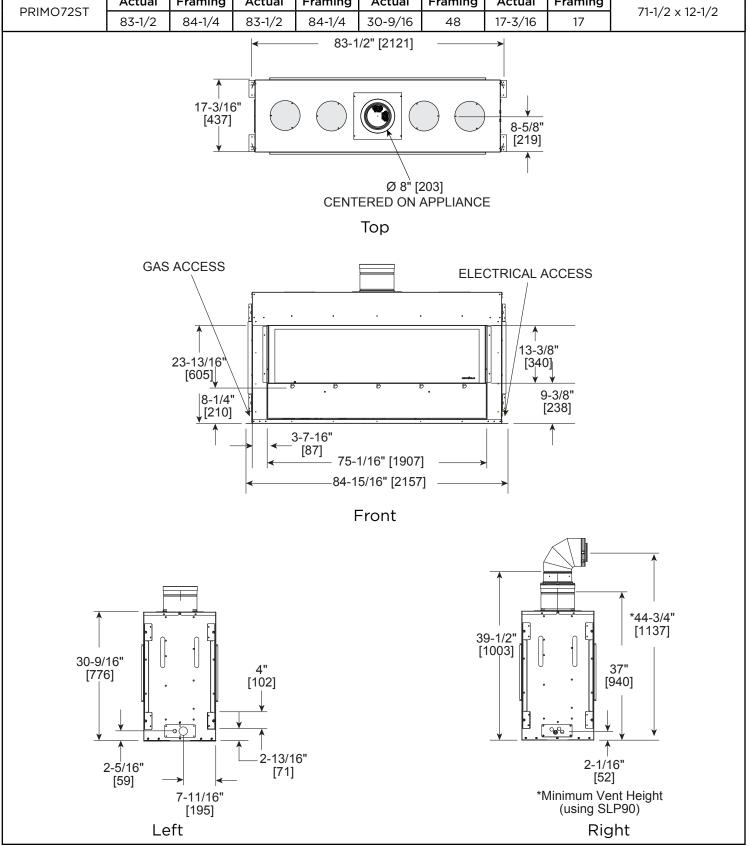


Please consult the manufacturer's installation manual for all details and requirements before making a final design layout decision.

PRIMO72ST

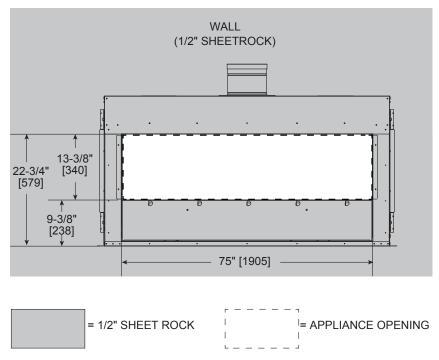
72" See-Through Direct Vent Gas Fireplace

MODEL	FRONT WIDTH		BACK WIDTH		HEIGHT		DEPTH		GLASS SIZE
PRIMO72ST	Actual	Framing	Actual	Framing	Actual	Framing	Actual	Framing	71-1/2 x 12-1/2
	83-1/2	84-1/4	83-1/2	84-1/4	30-9/16	48	17-3/16	17	

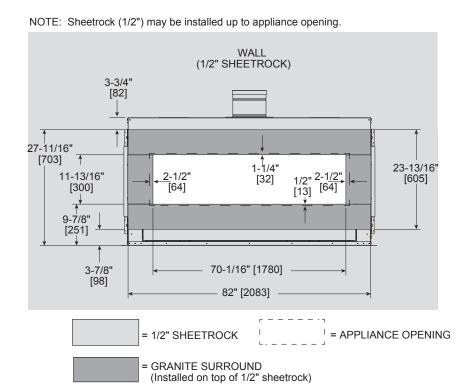


FINISHED OPENING DIMENSIONS

NOTE: Sheetrock (1/2") may be installed up to appliance opening.



Clean Face Finish (Black Glass Interior)

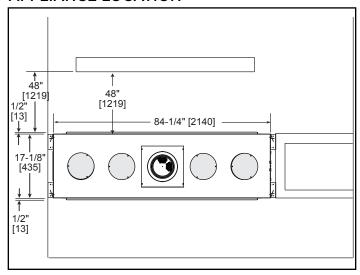


Black Granite Surround Finish (Black Glass Interior)

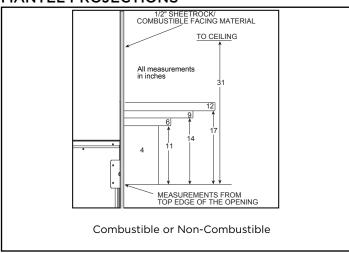


Specifications PRIMO72ST

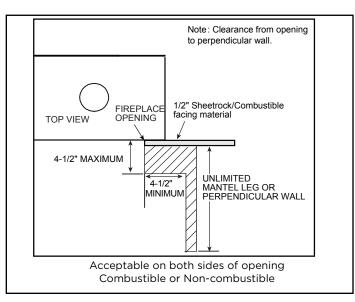
APPLIANCE LOCATION



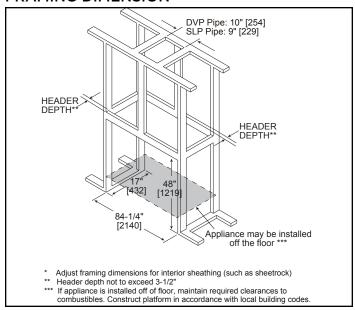
MANTEL PROJECTIONS



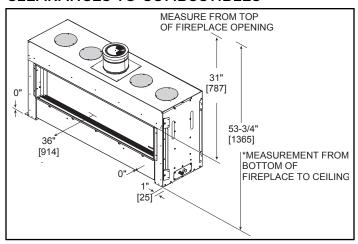
MANTEL LEG/WALL PROJECTIONS - EXTENDING PAST THE FACE OF THE FIREPLACE



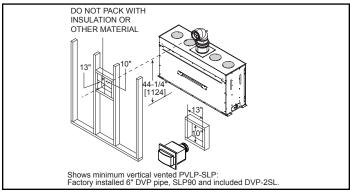
FRAMING DIMENSION



CLEARANCES TO COMBUSTIBLES



WALL PENETRATION



PRODUCT LISTING CODES					
US	ANSI Z21.50-2014				
CAN	CSA 2.22-2014				
C UL US LISTED	UL307B				

Product information provided is not complete and is subject to change without notice. Product installation must adhere strictly to instructions accompanying product to avoid risk of fire and potential injury.

Additional information can be found online at www.heatnglo.com



