



Design Series

As a distinctive selection of mantels, the Design Series is for those with an appreciation for design and craftsmanship and those looking to stay ahead of today's current trends.



Signature Series

Timeless and superior in quality, the broad range of mantels in the Signature Series offers designs with something for every décor.



It's in the details

Fireside Furnishings is the premier provider of hearth design solutions for finishing around wood, gas and electric fireplaces. With a broad range of wood and cast mantels and natural stone selections, the thoughtful details come together to transform a simple fireplace into a beautiful showpiece, and your room into a natural reflection of your dreams, the way you live – your style.

Inspirational ideas for finishing your fireplace can come from all over. Mantels & Surrounds by Fireside Furnishings incorporate the best details of both Traditional and Transitional home furnishing styles.

TRADITIONAL STYLE — Inspired by 18th Century, French, English and Italian designs, the traditional finishing options capture the spirit of history in the details.

TRANSITIONAL STYLE — Inspired by Arts & Crafts, Mission, Cottage, Lodge and Shaker, transitional mantel options effortlessly blend styles from the traditional to more contemporary design.

Available ready to finish, Fireside Furnishings mantels are a great value and you can customize with your choice of paint or stain to perfectly match the personal style and décor of your home.

Offering an easy way to create a dramatic impact without the dramatic cost, the Select Series is the perfect blend of quality, design and value.

Select Series





Why unfinished is the best solution

YOU'RE IN CONTROL Why conform to someone else's limited color choices when you can control it from the start?

TAKES AWAY THE GUESSWORK of matching décor or current woodwork in your home.

CUSTOM FINISH IS AVAILABLE Ask your hearth provider for a quote on the different custom stain options available.

Four steps to customizing your hearth

Choose your style

A full range of traditional and transitional styles are found within the Design,
Signature and Select Series wood mantels.
Easily identified as you browse through the pages, you will be able to choose the style

Pick your mantel]


that is perfect for you.

Choose from an impressive selection of designs in wood mantels available in either primed MDF, unfinished oak or unfinished maple.

With two marble, six granite and one slate selection to choose from, the natural stone frames your fireplace to ensure safety clearances are met and to further enhance the beautiful fire.

Ready to finish. With the limitless stain and paint colors available, you can customize your mantel to perfectly match your décor and current woodwork.

Finish Your Hearth ©





design series





BEIGE MARBLE

MARRON BROWN MARBLE

signature series











series

ABSOLUTE BLACK GRANITE

GREEN GRANITE

CALEDONIA GRANITE

NEW VENETIAN GRANITE

TAN BROWN GRANITE

select series





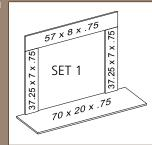
SLATE

WHEATFIELD GRANITE

Stone Sets

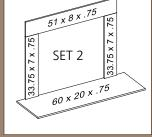
The timeless elegance of natural stone, from the world's finest quarries, is a striking accent to wood mantels. Quality stone facings and hearths are the perfect complement to your fireplace.

...



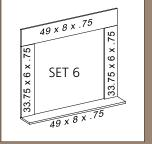
For use with most woodburning and gas fireplaces

SET 2



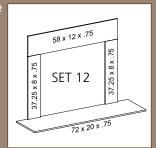
For use with most woodburning and gas fireplaces

SET 6



For use with most gas fireplaces

SET 12



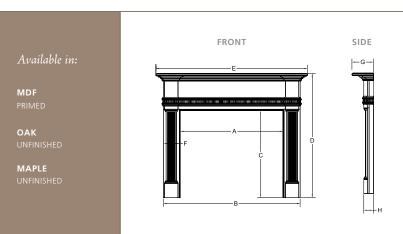
For use when a larger beader is reauired



Sonoma mantel with custom chocolate stain and caledonia granite

PHILLIPS HALL design series





- TRANSITIONAL STYLE
- SHOWN WITH CUSTOM HONEY FINISH AND MARRON BROWN MARBLE

Phillips Hall	a Opening Width	B OUTSIDE WIDTH	C Opening Height	D OUTSIDE HEIGHT	E TOP WIDTH	F LEG WIDTH	G SHELF DEPTH	H LEG DEPTH	I RECOMMENDED SET SIZE
B SIZE	48"	64"	39-1/2"	56-1/4"	71"	7-1/2"	10"	4-1/2"	1
C SIZE	53"	68"	42"	58-3/4"	76"	7"	10"	4-1/2"	1

PARSONS design series



Available in:

MDF
PRIMED

OAK
UNFINISHED

MAPLE
UNFINISHED

- TRANSITIONAL STYLE
- SHOWN WITH CUSTOM CHOCOLATE FINISH AND NEW VENETIAN GRANITE

Parsons	a Opening Width	B OUTSIDE WIDTH	C Opening Height	D OUTSIDE HEIGHT	E TOP WIDTH	F LEG WIDTH	G SHELF DEPTH	H LEG DEPTH	I RECOMMENDED SET SIZE
B SIZE	48"	68"	39-1/2"	53"	79-3/8"	9-1/2"	6-3/4"	5"	1
C SIZE	53"	70"	42"	55-1/2"	81-3/8"	8"	6-3/4"	5"	1

PORTICO design series



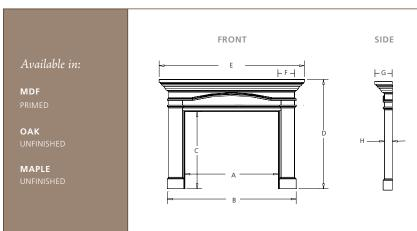


- TRANSITIONAL STYLE
 - PORTICO MANTEL WITH INSET FINISHED TO MATCH MANTEL SHOWN WITH CUSTOM PAINT AND MARRON BROWN MARBLE
- TRANSITIONAL STYLE
- PORTICO MANTEL WITH INSET FINISHED TO MATCH WALL COLOR SHOWN WITH CUSTOM PAINT AND MARRON BROWN MARBLE

Portico Mantel Features

The Portico mantel features an open arch design that can be finished in one of three ways: A) Inset finished to match mantel, B) Inset painted to match wall color, or C) with custom natural stone inset.



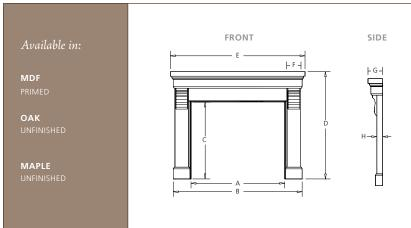


- TRANSITIONAL STYLE
 - PORTICO MANTEL WITH CUSTOM NATURAL STONE INSET SHOWN WITH CUSTOM PAINT AND MARRON BROWN MARBLE

Portico	a Opening Width	B OUTSIDE WIDTH	C Opening Height	D OUTSIDE HEIGHT	E TOP WIDTH	F LEG WIDTH	G SHELF DEPTH	H LEG DEPTH	I RECOMMENDED SET SIZE
B SIZE	48"	66"	39-1/2"	56"	74-1/2"	8-1/2"	9"	4"	1
C SIZE	53"	70"	42 "	59"	78-1/2"	8"	9"	4"	1

SONOMA design series





- TRANSITIONAL STYLE
- SHOWN WITH CUSTOM CHOCOLATE FINISH AND CALEDONIA GRANITE

Sonoma	a Opening Width	B OUTSIDE WIDTH	C Opening Height	D Outside Height	E TOP WIDTH	F LEG WIDTH	G SHELF DEPTH	H LEG DEPTH	I RECOMMENDED SET SIZE
B SIZE	48"	66"	39-1/2"	55"	69"	8-1/2 "	7-5/8"	3"	1
C SIZE	53"	70"	42"	57-1/2"	73"	8"	7-5/8"	3"	1

BELAIR signature series



Available in:

MDF
PRIMED

OAK
UNFINISHED

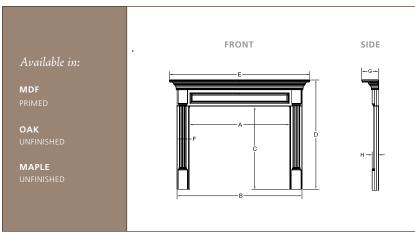
MAPLE
UNFINISHED

- TRANSITIONAL STYLE
- SHOWN WITH CUSTOM PAINT AND SLATE

Belair	a Opening Width	B OUTSIDE WIDTH	C Opening Height	D OUTSIDE HEIGHT	E TOP WIDTH	F LEG WIDTH	G SHELF DEPTH	H LEG DEPTH	I RECOMMENDED SET SIZE
A SIZE	44"	56"	36-1/2"	52"	66"	5-1/2"	7-3/8"	3"	6
B SIZE	48"	60"	39-1/2"	55"	70"	5-1/2"	7-3/8"	3"	2
C SIZE	53"	65"	42"	57-1/2"	75"	5-1/2"	7-3/8"	3"	1

FAIRFIELD signature series



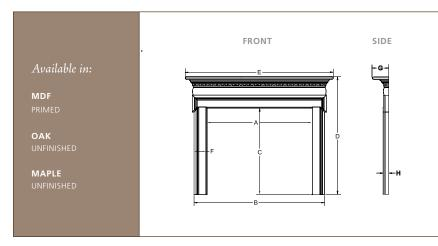


- TRADITIONAL STYLE
- SHOWN WITH CUSTOM PAINT AND GREEN GRANITE

Fairfield	a Opening Width	B OUTSIDE WIDTH	C Opening Height	D OUTSIDE HEIGHT	E TOP WIDTH	F LEG WIDTH	G Shelf Depth	H LEG DEPTH	I RECOMMENDED SET SIZE
A SIZE	44"	56"	36-1/2"	48-3/4"	63-1/2"	5-1/2"	8"	2-3/4"	6
B SIZE	48"	60"	39-1/2"	51-3/4"	67-1/2"	5-1/2"	8"	2-3/4"	2
C SIZE	53"	65"	42"	54-1/4"	72-1/2"	5-1/2"	8"	2-3/4"	1

MT. VERNON signature series





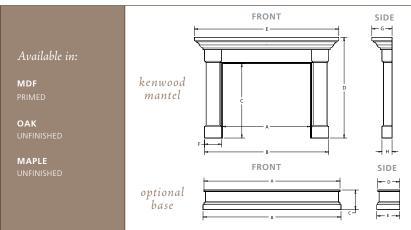
- TRADITIONAL STYLE
- SHOWN WITH CUSTOM NATURAL FINISH AND ABSOLUTE BLACK GRANITE

Mt. Vernon	a Opening Width	B Outside Width	C Opening Height	D Outside Height	E TOP WIDTH	F LEG WIDTH	G SHELF DEPTH	H LEG DEPTH	I RECOMMENDED SET SIZE
A SIZE	44"	56"	36-1/2"	51"	64"	5-1/2 "	7-1/2"	2-7/16"	6
B SIZE	48"	60"	39-1/2"	54"	68"	5-1/2 "	7-1/2"	2-7/16"	2
C SIZE	53"	65"	42"	56-1/2"	73"	5-1/2"	7-1/2"	2-7/16"	1

KENWOOD signature series



- TRANSITIONAL STYLE
- SHOWN WITH OPTIONAL BASE IN CUSTOM PAINT AND WHEATFIELD GRANITE



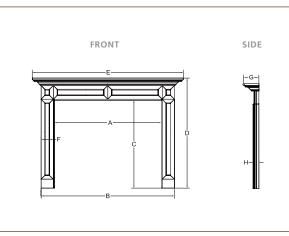
Optional Base	A TOP WIDTH	B BOTTOM WIDTH		D TOP DEPTH	E BOTTOM DEPTH
A SIZE	62-3/4"	63-3/4"	10"	11-1/4"	11-3/4"
B SIZE	69-1/2"	70-1/2"	10"	11-1/4"	11-3/4"
C SIZE	74"	75"	10"	11-1/4"	11-3/4"

Kenwood (Without Base)	a Opening Width	B Outside Width	C Opening Height	D OUTSIDE HEIGHT	E TOP WIDTH	F LEG WIDTH	G Shelf Depth	H LEG DEPTH	I RECOMMENDED SET SIZE
A SIZE	44"	60"	36-1/2"	48-3/4"	69-1/2"	8"	9-3/4"	4-3/4"	6
B SIZE	48"	65"	39-1/2"	51-3/4"	74-1/2"	8"	9-3/4"	4-3/4"	1
C SIZE	53"	70"	42"	54-1/4"	79-1/2"	8"	9-3/4"	4-3/4"	1

PLYMOUTH signature series







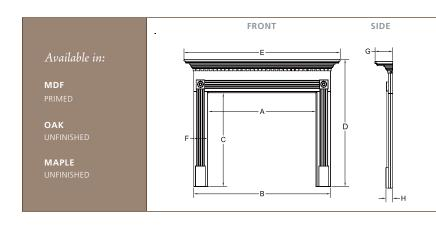
- TRANSITIONAL STYLE
- SHOWN WITH CUSTOM NATURAL FINISH AND NEW VENETIAN GRANITE

Plymouth	a Opening Width	B OUTSIDE WIDTH	C Opening Height	D Outside Height	E TOP WIDTH	F LEG WIDTH	G SHELF DEPTH	H LEG DEPTH	I RECOMMENDED SET SIZE
A SIZE	44"	56"	36-1/2"	46-1/2"	64"	5-1/2"	7-3/8"	2-1/4"	6
B SIZE	48"	60"	39-1/2"	49-1/2"	68"	5-1/2"	7-3/8"	2-1/4"	2
C SIZE	53"	65"	42"	52"	73"	5-1/2"	7-3/8"	2-1/4"	1

ROSEVILLE signature series



- TRADITIONAL STYLE
- SHOWN WITH CUSTOM AUBURN FINISH AND BEIGE MARBLE

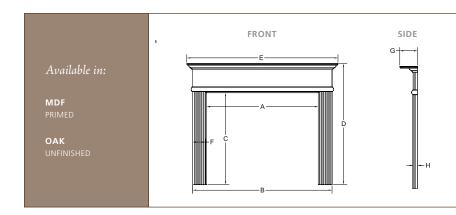


Roseville	a Opening Width	B OUTSIDE WIDTH	C Opening Height	D OUTSIDE HEIGHT	E TOP WIDTH	F LEG WIDTH	G SHELF DEPTH	H LEG DEPTH	I RECOMMENDED SET SIZE
A SIZE	44"	56"	36-1/2"	49-1/2"	64"	5-1/2"	7-3/8"	2-3/4"	6
B SIZE	48"	60"	39-1/2"	52-1/2"	68"	5-1/2"	7-3/8"	2-3/4"	2
C SIZE	53"	65"	42"	55"	73"	5-1/2"	7-3/8"	2-3/4"	1

BRIDGEPORT select series



- TRANSITIONAL STYLE
- SHOWN WITH CUSTOM NATURAL FINISH AND GREEN GRANITE

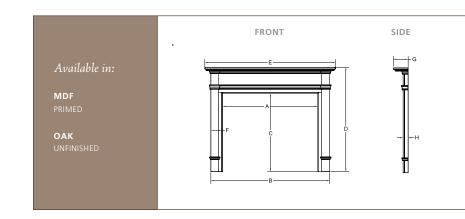


Bridgeport	a Opening Width	B OUTSIDE WIDTH	C Opening Height	D OUTSIDE HEIGHT	E TOP WIDTH	F LEG WIDTH	G SHELF DEPTH	H LEG DEPTH	I RECOMMENDED SET SIZE
A SIZE	44"	56"	36-1/2 "	49-3/32 "	61"	5-1/2"	7-1/2"	1-15/16"	6
B SIZE	48"	60"	39-1/2"	52-3/32"	65"	5-1/2"	7-1/2"	1-15/16"	2
C SIZE	53"	65"	42"	54-19/32"	70"	5-1/2 "	7-1/2"	1-15/16"	1

HASTINGS select series



- TRANSITIONAL STYLE
- SHOWN WITH CUSTOM AUBURN FINISH AND TAN BROWN GRANITE

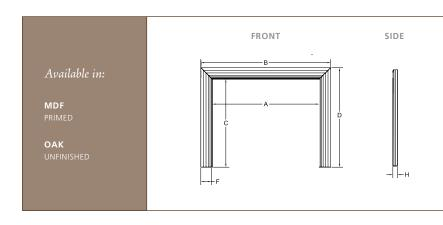


Hastings	a Opening Width	B OUTSIDE WIDTH	C Opening Height	D OUTSIDE HEIGHT	E TOP WIDTH	F LEG WIDTH	G SHELF DEPTH	H LEG DEPTH	I RECOMMENDED SET SIZE
A SIZE	44"	56"	36-1/2 "	49-1/2"	62 "	5-1/2"	7-3/8"	2-1/2"	6
B SIZE	48"	60"	39-1/2"	52-1/2"	66"	5-1/2"	7-3/8"	2-1/2"	2
C SIZE	53"	65"	42"	55"	71"	5-1/2"	7-3/8"	2-1/2"	1

NEWPORT select series



- TRANSITIONAL STYLE
- SHOWN WITH CUSTOM NATURAL FINISH AND TAN BROWN GRANITE



Newport	a Opening Width	B OUTSIDE WIDTH	C OPENING HEIGHT	D OUTSIDE HEIGHT	F LEG WIDTH	H LEG DEPTH	I RECOMMENDED SET SIZE
A SIZE	44"	54-1/4"	36-1/2"	41-5/8"	4-5/8"	2-1/8"	6
B SIZE	48"	58-1/4"	39-1/2"	44-5/8"	4-5/8"	2-1/8"	2
C SIZE	53"	63-1/4"	42 "	47-1/8"	4-5/8"	2-1/8"	1

WINCHESTER select series



- TRADITIONAL STYLE
- SHOWN WITH CUSTOM AUBURN FINISH AND BEIGE MARBLE

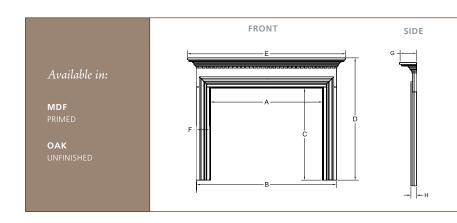
Available in: MDF PRIMED OAK UNFINISHED	FRONT:	SIDE
UNFINISHED	B - F -	■ H

Winchester	a Opening Width	B OUTSIDE WIDTH	C Opening Height	D OUTSIDE HEIGHT	E TOP WIDTH	F LEG WIDTH	G SHELF DEPTH	H LEG DEPTH	I RECOMMENDED SET SIZE
A SIZE	44"	53"	36-1/2"	45-3/4"	57-1/2"	4"	7-1/2"	2-7/16"	6
B SIZE	48"	57"	39-1/2"	48-3/4"	61-1/2"	4"	7-1/2"	2-7/16"	2
C SIZE	53"	62"	42"	51-1/4"	66-1/2"	4"	7-1/2"	2-7/16"	1

YORKTOWN select series



- TRADITIONAL STYLE
- SHOWN WITH CUSTOM HONEY FINISH AND NEW VENETIAN GRANITE



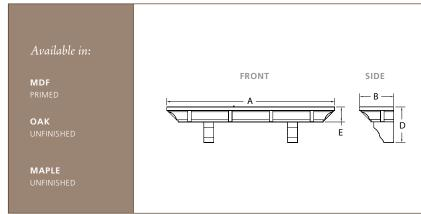
Yorktown	a Opening Width	B OUTSIDE WIDTH	C Opening Height	D OUTSIDE HEIGHT	E TOP WIDTH	F LEG WIDTH	G SHELF DEPTH	H LEG DEPTH	I RECOMMENDED SET SIZE
A SIZE	44"	56"	36-1/2"	49-1/2"	64"	5-1/2"	7-3/8"	2-7/16"	6
B SIZE	48"	60"	39-1/2"	52-1/2"	68"	5-1/2"	7-3/8"	2-7/16"	2
C SIZE	53"	65"	42"	55"	73"	5-1/2"	7-3/8"	2-7/16"	1



ST. CLOUD design series



- •TRANSITIONAL STYLE
- •SHOWN WITH CUSTOM AUBURN FINISH
- AVAILABLE IN 48", 59" & 72" WIDTHS

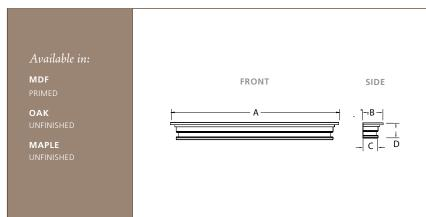


St. Cloud	A WIDTH	B SHELF DEPTH	D HEIGHT WITH CORBELS		
SIZE	48", 59" & 72"	12"	12-17/32"	5-5/32"	

BENNINGTON signature series



- •TRANSITIONAL STYLE
- •SHOWN WITH CUSTOM AUBURN FINISH
- AVAILABLE IN 48", 59" & 72" WIDTHS

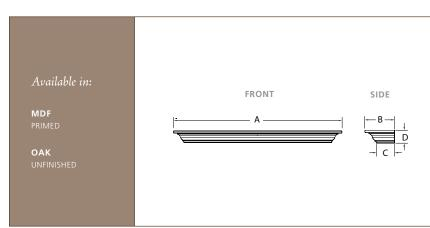


Bennington	A	B	C	D
	WIDTH	SHELF DEPTH	DEPTH	HEIGHT
SIZE	48", 59" & 72"	8"	6"	6"

COVINGTON select series



- TRADITIONAL STYLE
- SHOWN WITH CUSTOM AUBURN FINISH
- AVAILABLE IN 48", 59" & 72" WIDTHS

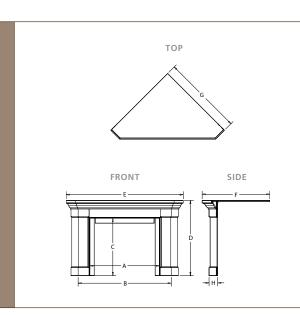


Covington	A	B	C	D
	WIDTH	SHELF DEPTH	DEPTH	HEIGHT
SIZE	48", 59" & 72"	9-3/8"	5-1/2"	4-1/16"



KENWOOD CORNER CABINET signature series





- TRANSITIONAL STYLE
- SHOWN WITH CUSTOM PAINT AND CALEDONIA GRANITE

Kenwood Corner (Without Base)	a Opening Width	B OUTSIDE WIDTH	C Opening Height	D OUTSIDE HEIGHT	E TOP WIDTH	F TOP DEPTH	G Shelf Depth (Along Wall)	H LEG DEPTH	I RECOMMENDED SET SIZE
43HB	43"	58-1/2"	38-1/4"	50-1/2"	71-11/16"	40-5/32"	50-11/16"	6-1/8"	6
44SB	42"	59"-1/8	36-1/2"	48-11/16"	74-21/32"	43-5/8"	52-25/32"	8-29/32"	6
48DB	48"	60"	39-1/2"	51-11/16"	80-21/32"	46-5/8"	57-1/32"	8-29/32"	6

OAK UNFINISHED

MAPLE

KENWOOD CORNER CABINET OPTIONAL BASE signature series



- Available in:

 MDF
 PRIMED

 OAK
 UNFINISHED

 MAPLE
 UNFINISHED
 - FRONT SIDE

- TRANSITIONAL STYLE
- SHOWN WITH CUSTOM PAINT AND ABSOLUTE BLACK GRANITE

Kenwood Corner Optional Base	A TOP WIDTH	B BOTTOM WIDTH	C HEIGHT	D TOP DEPTH	E SHELF DEPTH (ALONG WALL)	F BASE RETURN
43HB	67-3/32 "	67-13/16"	10"	26"	47-7/16"	4-31/32 "
44SB	69-13/16"	70-1/2"	10"	30"	49-3/8"	7-3/4"
48DB	75-13/16 "	76-1/2"	10"	30"	53-19/32"	7-3/4"

KENWOOD WALL CABINET signature series



Available in:

MDF
PRIMED

OAK
UNFINISHED

MAPLE
UNFINISHED

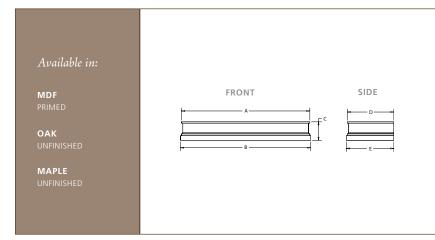
- TRANSITIONAL STYLE
- SHOWN WITH CUSTOM PAINT AND MARRON BROWN MARBLE

Kenwood Wall Cabinet	a Opening Width	B OUTSIDE WIDTH	C Opening Height	D OUTSIDE HEIGHT	E TOP WIDTH	F LEG WIDTH	G SHELF DEPTH	H LEG DEPTH	I RECOMMENDED SET SIZE
43HB	43"	60"	38-1/4"	50-1/2 "	69-3/4"	8"	29-5/8"	24-3/4"	6
44SB	42"	59"	36-1/2"	48-3/4"	68-3/4"	8"	26-7/8"	22"	6
48SB	48"	65"	39-1/2"	51-3/4"	74-3/4"	8"	26-7/8"	22"	6
48DB	48"	65"	39-1/2"	51-3/4"	74-3/4"	8"	31-5/8"	26-3/4"	6

KENWOOD WALL CABINET OPTIONAL BASE signature series



- TRANSITIONAL STYLE
- OPTIONAL BASE SHOWN WITH KENWOOD WALL CABINET IN CUSTOM PAINT AND WHEATFIELD GRANITE



Kenwood Wall Optional Base	A TOP- WIDTH	B BOTTOM WIDTH		D TOP DEPTH	E BOTTOM DEPTH
43HB	64-1/2"	65-1/2"	10"	28"	28-1/2"
44SB	63-1/2"	64-1/2"	10"	25-1/4"	25-3/4"
48SB	69-1/2"	70-1/2"	10"	25-1/4"	25-3/4"
48DB	69-1/2"	70-1/2"	10"	30"	30-1/2"

Custom Order Stain Options

All mantels & surrounds by Fireside Furnishings are available in primed MDF paint grade or unfinished oak and maple. Unfinished mantels are shipped ready-to-stain and for you to customize with the stain of your choice, or we can finish them for you. These orders are a custom quote based on mantel design and wood species. Your mantel provider can supply you with details on price and lead times of the available stain options.




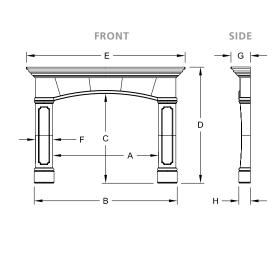


AVALON design series



- TRADITIONAL STYLE
- SHOWN IN MACCHIATO WITH INSERT PANELS AND HEARTH 2
- MACCHIATO COMES IN TRAVERTINE TEXTURE



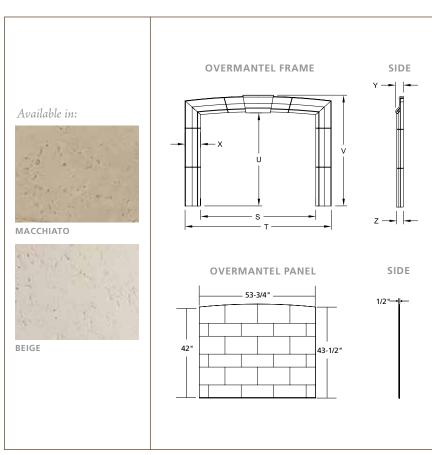


Avalon	A	B	C	D	E	F	G	H
	OPENING	OUTSIDE	OPENING	OUTSIDE	TOP	LEG	SHELF	LEG
	WIDTH	WIDTH	HEIGHT	HEIGHT	WIDTH	WIDTH	DEPTH	DEPTH
AFANTC5244	52"	70-1/4"	44"	57"	78"	8-1/2"	9-1/2"	5-5/8"

AVALON OVERMANTEL design series



- TRADITIONAL STYLE
- SHOWN IN BEIGE WITH OVERMANTEL FRAME, OVERMANTEL PANELS, INSERT PANELS AND HEARTH 2
- BEIGE COMES IN LIMESTONE TEXTURE



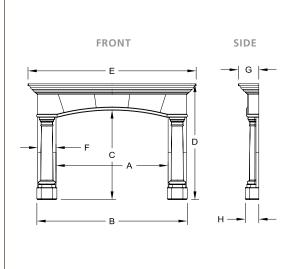
Avalon Overmantel	S OPENING WIDTH	T OUTSIDE WIDTH	U OPENING HEIGHT	V OUTSIDE HEIGHT	X FRAME WIDTH	Y FRAME DEPTH	Z FRAME DEPTH
FRAME - AFOL6650, PANEL - AFOP5444	52"	66"	42"	50"	7"	3-1/2"	3"

BILTMORE design series



- TRADITIONAL STYLE
- SHOWN IN BEIGE WITH INSERT PANELS AND HEARTH 2
- BEIGE COMES IN LIMESTONE TEXTURE



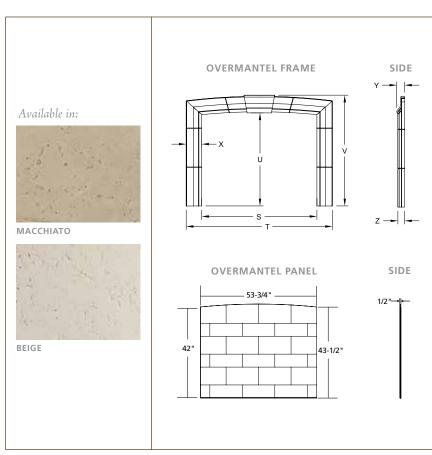


Biltmore	A	B	C	D	E	F	G	H
	OPENING	OUTSIDE	OPENING	OUTSIDE	TOP	LEG	SHELF	LEG
	WIDTH	WIDTH	HEIGHT	HEIGHT	WIDTH	WIDTH	DEPTH	DEPTH
AFBETC5244	52"	69-3/4"	44"	57"	78"	8-1/2"	9-1/2"	6-1/4"

BILTMORE OVERMANTEL design series



- TRADITIONAL STYLE
- SHOWN IN MACCHIATO WITH OVERMANTEL FRAME, OVERMANTEL PANELS, INSERT PANELS AND HEARTH 2
- MACCHIATO COMES IN TRAVERTINE TEXTURE

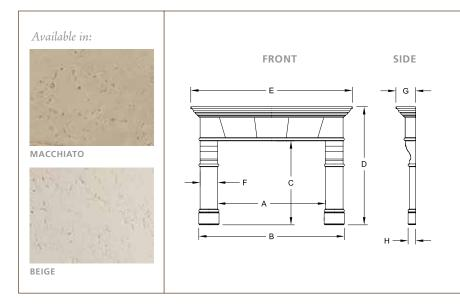


Biltmore Overmantel	S OPENING WIDTH	T OUTSIDE WIDTH	U OPENING HEIGHT	V OUTSIDE HEIGHT	X FRAME WIDTH	Y FRAME DEPTH	Z FRAME DEPTH
FRAME - AFOL6650, PANEL - AFOP5444	52"	66"	42"	50"	7"	3-1/2"	3"

HEARST design series



- TRADITIONAL STYLE
- SHOWN IN MACCHIATO WITH WITH INSERT PANELS AND HEARTH 2
- MACCHIATO COMES IN TRAVERTINE TEXTURE

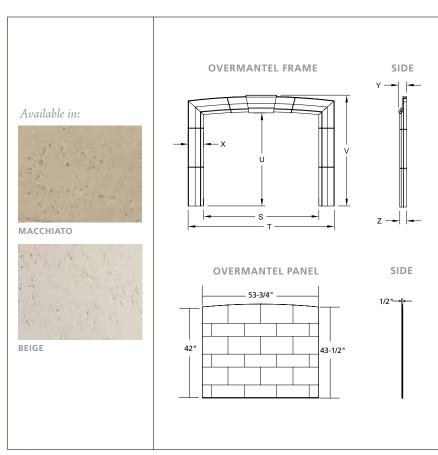


Hearst	A	B	C	D	E	F	G	H
	OPENING	OUTSIDE	OPENING	OUTSIDE	TOP	LEG	SHELF	LEG
	WIDTH	WIDTH	HEIGHT	HEIGHT	WIDTH	WIDTH	DEPTH	DEPTH
AFHTTC5244	52"	69-3/4"	40-1/2"	57"	78"	8-1/2"	9-1/2"	3-5/8"

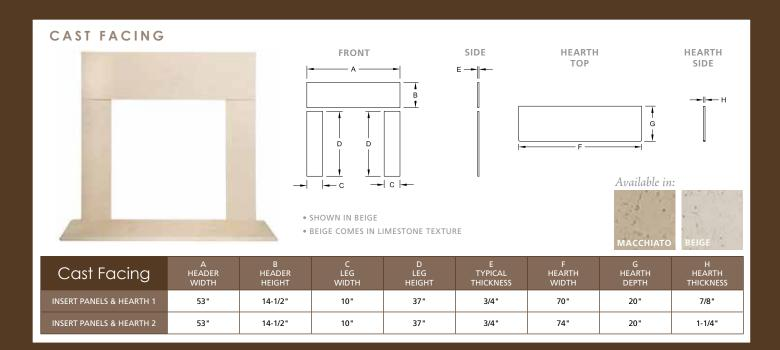
HEARST OVERMANTEL design series



- TRADITIONAL STYLE
- SHOWN IN BEIGE WITH OVERMANTEL FRAME, OVERMANTEL PANELS, INSERT PANELS AND HEARTH 2
- BEIGE COMES IN LIMESTONE TEXTURE



Hearst Overmantel	S OPENING WIDTH	T OUTSIDE WIDTH	U OPENING HEIGHT	V OUTSIDE HEIGHT	X FRAME WIDTH	Y FRAME DEPTH	Z FRAME DEPTH
FRAME - AFOL6650, PANEL - AFOP5444	52"	66"	42"	50"	7"	3-1/2"	3"



NOTES

7571 215TH STREET WEST LAKEVILLE, MN 55044 800-817-8223

www.fireplaces.com



FOR COMPLETE INFORMATION AND VALUABLE ASSISTANCE ON THESE MANTELS & SURROUNDS, CONTACT US AT:

