

aVinci Custom Fireplaces™

The most innovative and unique fireplaces ever made

DaVinci is a fusion of fire and iconic, contemporary design — The epitome of the perfect decorative, non-heating custom gas fireplace in all areas of design, innovation and functionality. With DaVinci, there are no design limitations.

The breathtaking beauty and style of a DaVinci Custom Fireplace will create a dramatic focal point in any room. A sleek, contemporary profile features an all-glass viewing area that surrounds a ribbon of rich, dancing flames. DaVinci's signature fire presentation draws you in with its striking presence of mesmerizing flames over a bed of Platinum reflective crushed glass with adjustable vibrant multi-color LED lighting.









Tantalizing Features

Special features of the DaVinci 4-7

Product Information

Single-Sided Models	8-9
Right & Left Corner Models	10-11
Bay Window Models	12-13
See-Thru Models	14-15
Pier Models	16-17
Island Models	18-19

Note: DaVinci Custom Fireplaces range in length from 3 to 21 feet, and feature two different glass heights of 12 or 20 inches.



Watch a short video on how DaVinci Custom Fireplaces are made. afe Touch Glass and Zero Clearance To Combustible Surfaces

Your safety is our number one concern. Innovative engineering keeps our double-pane, crystal clear glass at extraordinarily low temperatures, completely eliminating any potential for injury.


This standard safety feature on every DaVinci Custom Fireplace makes them ideal for decorative home applications and high traffic commercial installations.

All steel fireplace surfaces can be in direct contact with combustible materials.



ulti-Colored Interior LED Lighting

DaVinci's Platinum crushed glass floor is under-lit with vibrant colored LED lights that take this fireplace to a whole new level when illuminated. An endless array of vivid colors is at your fingertips, allowing you to set the mood and create the perfect ambiance for any occasion. The burst of color adds a mesmerizing glow around the flames and reflects off the crushed glass floor to create a dramatic presentation of fire unlike anything you've ever seen.





Winner of the prestigious
 Hearth Industry VESTA Award
 for Best New Gas Fireplace in
 North America for 2014.



- Manufacturing is extremely efficient, cutting lead times down to 4-6 weeks, which is half of the custom fireplace industry standard!
- 14,500 BTUs per foot input.
- 100s of individual custom fireplace designs to choose from.
 - Choose either 12" or 20" glass height.
 - 3 to 21 foot lengths
 - 7 Fireplace Designs:
 Single-Sided Fireplaces
 Right Corner Fireplaces
 Left Corner Fireplaces
 See-Thru Fireplaces
 Bay Window Fireplaces
 Pier Fireplaces
 Island Fireplaces
- Platinum reflective crushed glass floor included.
- Choice of Liners:

 Black Paint Finish
 Silver Paint Finish

 Black Porcelain Enamel



- Fire Art log set options.
- Manufactured in Mukilteo, WA by Travis Industries, North America's premier manufacturer of hearth products.
- Innovative modular design makes DaVinci the Easiest Custom Fireplace to deliver and install at the job-site.
- Zero clearance to combustible surfaces:
 The metal surfaces and the fireplace's exterior remain cool to the touch from the outside air that is ducted to the fireplace.
 This eliminates the use of expensive non-combustible building materials and gives you the freedom to finish right up to the edge of the glass with any building materials you desire.
- Non-heater decorative fireplace rated.
 Tested and approved to;
 ANSI Z21.50b-2014 / CSA 2.22b-2014







All DaVinci Custom Fireplaces are power vented. A quiet power vent exhaust system pulls combustion air into and around the fireplace while at the same time exhausting combustion gases through the exhaust vent and out of the building. This system solves all venting challenges and allows you to feature a DaVinci fireplace that can be installed anywhere your imagination pictures it.

We offer the choice of an Exterior Mounted Power Exhaust Fan or an In-line Exhaust Fan located inside the building structure, and terminating on the building exterior with flush, metal grills.





The sleek simplicity of this fireplace lends itself to a wide range of applications and has the ability to complement any living space with its clean, dynamic fire view.

The modular design of the DaVinci allows us to custom build Single-Sided Fireplaces in lengths up to 240 inches (20 feet) long.



3 Foot - 36 Inch W x 12 Inch T



4 Foot - 48 Inch W x 12 Inch T



5 Foot - 60 Inch W x 12 Inch T



3 Foot - 36 Inch W x 20 Inch T



4 Foot - 48 Inch W x 20 Inch T



5 Foot - 60 Inch W x 20 Inch T



ight or Left Corner This eye-catching corner design adds visual depth and dimension to the fireview, while architecturally complementing a variety of applications. The modular design of the DaVinci allows us to custom build Corner Fireplaces in lengths up to 246 inches (20.5 feet) long.

Right Corner Models



3.5 Foot - 42 Inch W x 12 Inch T



4.5 Foot - 54 Inch W x 12 Inch T



5.5 Foot - 66 Inch W x 12 Inch T



3.5 Foot - 42 Inch W x 20 Inch T



4.5 Foot - 54 Inch W x 20 Inch T



5.5 Foot - 66 Inch W x 20 Inch T

Left Corner Models



3.5 Foot - 42 Inch W x 12 Inch T 3.5 Foot - 42 Inch W x 20 Inch T







3.5 Foot - 54 W Inch x 12 Inch T 3.5 Foot - 54 Inch W x 20 Inch T



5.5 Foot - 66 Inch W x 12 Inch T 5.5 Foot - 66 Inch W x 20 Inch T





Bay Window

This fireplace features a contemporary three-sided glass design that showcases the fire from multiple view points and provides a dramatic focal point in any room.

The modular design of the DaVinci allows us to custom build Bay Fireplaces in lengths up to 252 inches (21 feet) long.



4 Foot - 48 Inch W x 12 Inch T



5 Foot - 60 Inch W x 12 Inch T



6 Foot - 72 Inch W x 12 Inch T



4 Foot - 48 Inch W x 20 Inch T




5 Foot - 60 Inch W x 20 Inch T



6 Foot - 72 Inch W x 20 Inch T

davincifireplace.com





The See-Thru can serve as a stylish viewing window between two rooms, or provide a breathtaking display of fire to the center of large rooms and living spaces.

The modular design of the DaVinci allows us to custom build See-Thru Fireplaces in lengths up to 240 inches (20 feet) long.



3 Foot - 36 Inch W x 12 Inch T



4 Foot- 48 Inch W x 12 Inch T



5 Foot - 60 Inch W x 12 Inch T



3 Foot - 36 Inch W x 20 Inch T



4 Foot - 48 Inch W x 20 Inch T



5 Foot - 60 Inch W x 20 Inch T davincifireplace.com





The unique architectural design of this fireplace serves as a beautiful focal point that can be used to divide a large living space or integrate two smaller spaces.

The modular design of the DaVinci allows us to custom build Pier Fireplaces in lengths up to 246 inches (20.5 feet) long.



3.5 Foot - 42 Inch W x 12 Inch T



4.5 Foot - 54 Inch W x 12 Inch T



5.5 Foot - 66 Inch W x 12 Inch T



3.5 Foot - 42 Inch W x 20 Inch T



4.5 Foot - 54 Inch W x 20 Inch T




5.5 Foot - 66 Inch W x 20 Inch T





The Island makes a stunning focal point for the center of any living space, as it features a 360 degree wrap-around fire view that can be enjoyed from any angle in the room.

The modular design of the DaVinci allows us to custom build Island Fireplaces in lengths up to 252 inches (21 feet) long.



4 Foot - 48 Inch W x 12 Inch T



5 Foot - 60 Inch W x 12 Inch T



6 Foot - 72 Inch W x 12 Inch T



4 Foot - 48 Inch W x 20 Inch T



5 Foot - 60 Inch W x 20 Inch T



6 Foot - 72 Inch W x 20 Inch T

ustom Designed Linear Fireplaces - From 36 to 252 inches in length!



DaVinci Custom Fireplaces offer the architect and designer the ability to custom order a fireplace in seven design categories up to 252 inches (21 feet) in length.

These custom fireplaces are ideal for large commercial applications such as hotels, casinos, restaurants and other large scale commercial or residential projects looking for standout, yet safe fire features.

These fireplaces ship as fully assembled modular segments which are then connected at the jobsite with our laser guided track system.

Depending on vent runs, these fireplaces may require multiple power vent systems and multiple air intakes.

For more information on DaVinci Custom Designed Fireplaces call Shelby Rumens at 1-800-654-1177.



See our complete line of fireplaces Visit us online: davincifireplace.com **ARCAT**

ARCAT.com is the most used FREE building product information website. All of DaVinci's spec information along with DWG and DFX drawings are listed on ARCAT and can easily be downloaded.

Search under Travis Industries or use this

QR Code on your phone or tablet.



We reserve the right to change and improve our product at any time without prior notification. Please refer to the Owner's Installation Manual for complete installation requirements. Photos and illustrations are for descriptive purposes only. Copyright T. I. 1/2015